

Polarity Inversion of Donor–Acceptor Cyclopropanes: Disubstituted δ -Lactones via Enantioselective Iridium Catalysis

Joseph Moran,[†] Austin G. Smith,[‡] Ryan M. Carris,[‡] Jeffrey S. Johnson,^{*,‡} and Michael J. Krische^{*,†}

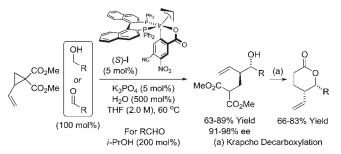
[†]Department of Chemistry and Biochemistry, University of Texas at Austin, Austin, Texas 78712, United States

[‡]Department of Chemistry, University of North Carolina at Chapel Hill, Chapel Hill, North Carolina 27599-3290, United States

Supporting Information

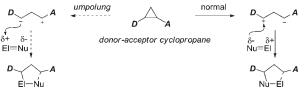
ABSTRACT: The coupling of carbonyl electrophiles at the donor position of donor—acceptor cyclopropanes is described, representing an inversion of polarity with respect to conventional reactivity modes displayed by these reagents. Specifically, upon exposure of donor—acceptor cyclopropanes to alcohols in the presence of a cyclometalated iridium catalyst modified by (*S*)-BINAP, catalytic C–C coupling occurs, providing enantiomerically enriched products of carbonyl allylation. Identical products are obtained upon isopropanol-mediated transfer hydrogenation of donor—acceptor cyclopropanes in the presence of aldehydes. The reaction products are directly transformed to *cis*-4, 5-disubstituted δ -lactones.

vclopropanes are useful synthetic building blocks for organic synthesis because of their multifaceted reactivity and relative ease of preparation.¹ Donor-acceptor (D-A) cyclopropanes are a particularly useful subset capable of reacting with diverse partners upon exposure to the proper kinetic trigger.² All polar reactions of D-A cyclopropanes involve nucleophilic trapping at the donor site and electrophilic trapping at the acceptor site, as illustrated in the stereoselective syntheses of five- and sixmembered ring products (Figure 1a,b).³ Although inversion (or umpolung) of these polarity patterns would increase the diversity of products accessible from D-A cyclopropanes, such reactivity remains elusive (Figure 1a,d).⁴ Here we report that exposure of D-A cyclopropanes to cyclometalated iridium catalysts results in umpolung of the D-A cyclopropanes, leading to electrophilic trapping at the donor site, as illustrated by the enantioselective C-C coupling of D-A cyclopropanes and carbonyl electrophiles to furnish δ -lactones.

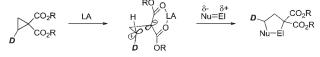


The reaction of D–A cyclopropanes with transition metals to form *electrophilic* π -allyl intermediates is an established mode of reactivity used to prepare carbo- and heterocyclic

a. Normal and umpolung reaction modes for donor-acceptor cyclopropanes

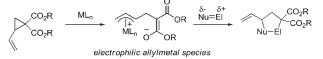


b. Lewis acid (LA) activation of donor-acceptor cyclopropanes (normal polarity)



electrophilic intimate ion pair

c. Low valent metal activation of donor-acceptor cyclopropanes (normal polarity)



d. Low valent metal activation of donor-acceptor cyclopropanes (umpolung) - this work

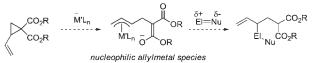
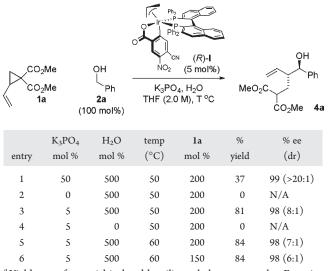


Figure 1. Lewis acid and transition metal activation of D-A cyclopropanes.

products (Figure 1c).⁵ While the generation of *nucleophilic* π -allyls from D–A cyclopropanes is unknown (Figure 1d),⁴ the feasibility of umpoled carbonyl additions involving D–A cyclopropanes is suggested by recently developed reductive couplings of allylic carboxylates to carbonyl partners catalyzed by *ortho*-cyclometalated iridium *C*,*O*-benzoates.^{6,7} A unique feature of such iridium-catalyzed carbonyl allylations resides in the use of alcohols as terminal reductants, allowing highly enantioselective carbonyl addition from the alcohol or aldehyde oxidation level in the absence of stoichiometric metallic reagents. Although similar capabilities may be envisioned for corresponding D–A cyclopropane-mediated processes, π -allyl generation requires a malonic ester moiety to function as an efficient nucleofuge for oxidative addition,⁷ which at the onset of these studies had not been demonstrated for iridium.

Received:September 27, 2011Published:October 25, 2011

Table 1. Optimization of D–A Cyclopropane-Mediated Carbonyl Allylation of Benzyl Alcohol $(2a)^a$



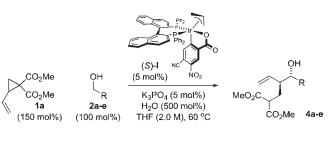
^{*a*} Yields are of material isolated by silica gel chromatography. Enantiomeric excess was determined by chiral-stationary-phase HPLC analysis. See the Supporting Information for further details.

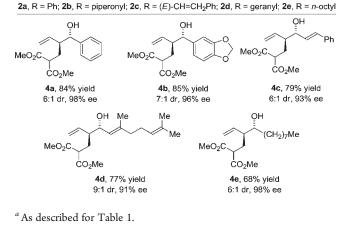
Further, as reported by one of the present authors,^{5d} under the conditions of palladium catalysis, D–A cyclopropanes and aldehydes combine by way of π -allyl intermediates to form tetrahydrofurans (conceptualized in Figure 1c). Thus, the proposed umpoled process must compete with an efficient π -allyl-mediated transformation involving identical reactants, rendering the outcome of this endeavor uncertain.

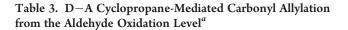
Vinylcyclopropane 1a was prepared directly from the commercial reagents dimethyl malonate and (E)-1,4-dibromobut-2-ene.^{5d} In preliminary experiments, 1a (200 mol %) and benzyl alcohol (2a; 100 mol %) were exposed to the chromatographically isolated π -allyliridium complex (R)-I (5 mol %) at 50 °C under conditions effective for related crotylations employing α -methylallyl acetate.^{7d} Gratifyingly, the desired adduct 4a formed as a single regioisomer with nearly complete levels of diastereo- and enantioselectivity, although the isolated yield was modest (Table 1, entry 1). The diastereoselectivity observed in the formation of 4a was amplified by competing base-catalyzed lactonization arising predominantly from the minor diastereomer. As all atoms in vinylcyclopropane 1a and alcohol 2a appear in the product, it was postulated that exogenous base may be unnecessary and in fact may impede the reaction. While upon omission of K₃PO₄ adduct 4a was not formed (entry 2), a decreased loading of K_3PO_4 (5 mol %) dramatically improved the isolated yield of 4a (entry 3). Upon a slight increase in temperature (entries 5 and 6) and decrease in the loading of vinylcyclopropane 1 (entry 6), adduct 4a was produced in 84% isolated yield with good levels of diastereoselectivity and excellent levels of enantioselectivity.

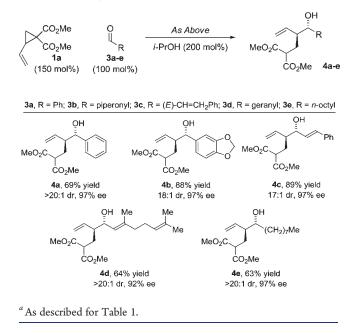
These latter conditions were applied to benzylic alcohols 2a and 3a, allylic alcohols 2c and 2d, and aliphatic alcohol 2e. Good isolated yields of the corresponding adducts 4a-e were observed, and in each case, good levels of diastereoselectivity were accompanied by exceptional levels of enantiocontrol (Table 2). As observed in prior studies,^{6,7} an identical set of adducts 4a-e are accessible from the aldehyde oxidation level

Table 2.D-A Cyclopropane-Mediated Carbonyl Allylationfrom the Alcohol Oxidation Level a

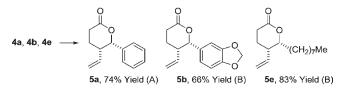






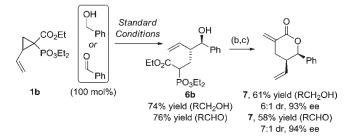


upon use of *i*-PrOH (200 mol %) as the terminal reductant under otherwise identical reaction conditions. Again, good isolated yields and diastereo- and enantioselectivities were observed (Table 3). Thus, umpoled D–A cyclopropanemediated carbonyl allylation occurs with equal facility from the alcohol or aldehyde oxidation level (Tables 2 and 3). The absolute stereochemical assignment of adducts 4a-e was Scheme 1. Formation of *cis*-4,5-Disubstituted δ -Lactones 5a, 5b, and 5e via Krapcho Decarboxylation^{*a*}



^{*a*} Conditions A: LiCl (500 mol %), 3 Å molecular sieves, DMSO (1 M), 150 °C. Conditions B: NaCl (500 mol %), DMSO (0.2 M), 160 °C.

Scheme 2. Reactions of D–A Cyclopropane 1b Incorporating a Phosphonoacetate Moiety^a



^{*a*} Reagents: (a) Standard conditions as described in Table 1 using catalyst (*R*)-I. (b) K₂CO₃, CH₂O, H₂O, 60 °C. (c) DCC, DMAP, CH₂Cl₂, 23 °C.

made on the basis of single-crystal X-ray diffraction analysis, as described in the Supporting Information.

To explore the utility of the coupling products, adducts 4a, 4b, and 4e were subjected to conditions for Krapcho decarboxylation, resulting in the formation of *cis*-4,5-disubstituted δ -lactones 5a, 5b, and 5e, respectively. Notably, lactones of this type appear as substructures in natural products such as leustroducsin⁸ and phoslactomycin⁹ (Scheme 1). The range of compounds availed through this approach was further expanded through variation of the acceptor group, as in D-A cyclopropane 1b, which incorporates a phosphonoacetate moiety. 1b reacts with benzyl alcohol and benzaldehyde under the standard conditions to provide adduct 6b. The methine adjacent to the acceptor group in adduct **6b** represents a third, undefined stereogenic center, requiring evaluation of the diastereo- and enantioselectivity at a subsequent stage. For compound 6b, the Horner-Wadsworth-Emmons reaction with paraformaldehyde occurred with concomitant saponification to provide the methylidene carboxylic acid, which upon exposure to dicyclohexylcarbodiimide (DCC) was transformed to the α -methylene glutarolactone 7. The enantiomeric excess was determined at this stage (Scheme 2).

In summary, we report umpoled reactions of donor– acceptor cyclopropanes, as illustrated by diastereo- and enantioselective iridium-catalyzed D–A cyclopropane-mediated carbonyl allylations from the alcohol or aldehyde oxidation levels. These studies open new routes to optically enriched *cis*-4,5-disubstituted δ -lactones. Of broader significance, identification of the structural and interactional features of the catalytic system required for polarity inversion provide a foundation for the development of related C–C coupling processes.

ASSOCIATED CONTENT

Supporting Information. Experimental procedures; spectral and HPLC data; and crystallographic data (CIF). This material is available free of charge via the Internet at http://pubs.acs.org.

AUTHOR INFORMATION

Corresponding Author

mkrische@mail.utexas.edu; jsj@unc.edu

ACKNOWLEDGMENT

The Robert A. Welch Foundation (F-0038), NIH NIGMS (R01-GM069445), and NSF (CHE-0749691) are acknowledged for financial support. The Natural Sciences and Engineering Research Council of Canada (NSERC) is acknowledged for generous postdoctoral support (J.M.). This paper is dedicated to Professors D. A. Evans and B. M. Trost on the occasion of their 70th birthdays.

REFERENCES

(1) For a review of the stereoselective synthesis of substituted cyclopropanes, see: Lebel, H.; Marcoux, J.-F.; Molinaro, C.; Charette, A. B. *Chem. Rev.* **2003**, *103*, 977.

(2) For reviews of D-A cyclopropanes, see: (a) Reissig, H-U;
Zimmer, R. Chem. Rev. 2003, 103, 1151. (b) Yu, M.; Pagenkopf, B. L.
Tetrahedron 2005, 61, 321. (c) Rubin, M.; Rubina, M.; Gevorgyan, V.
Chem. Rev. 2007, 107, 3117. (d) Carson, C. A.; Kerr, M. A. Chem. Soc.
Rev. 2009, 38, 3051. (e) De Simone, F.; Waser, J. Synthesis 2009, 3353.
(f) Campbell, M. J.; Johnson, J. S.; Parsons, A. T.; Pohlhaus, P. D.;
Sanders, S. D. J. Org. Chem. 2010, 75, 6317.

(3) For selected examples in synthesis, see: (a) Sugita, Y.; Kawai, K.; Yokoe, I. Heterocycles 2000, 53, 657. (b) Lautens, M.; Han, W. J. Am. Chem. Soc. 2002, 124, 6312. (c) Young, I. S.; Kerr, M. A. Angew. Chem., Int. Ed. 2003, 42, 3023. (d) Pohlhaus, P. D.; Johnson, J. S. J. Org. Chem. 2005, 70, 1057. (e) Carson, C. A.; Kerr, M. A. J. Org. Chem. 2005, 70, 8242. (f) Kang, Y.-B.; Tang, Y.; Sun, X.-L. Org. Biomol. Chem. 2006, 4, 299. (g) Korotkov, V. S.; Larionov, O. V.; Hofmeister, A.; Magull, J.; de Meijere, A. J. Org. Chem. 2007, 72, 7504. (h) Bajtos, B.; Yu, M.; Zhao, H.; Pagenkopf, B. L. J. Am. Chem. Soc. 2007, 129, 9631. (i) Perreault, C.; Goudreau, S. R.; Zimmer, L. E.; Charette, A. B. Org. Lett. 2008, 10, 689. (j) Lebold, T. P.; Leduc, A. B.; Kerr, M. A. Org. Lett. 2009, 11, 3770. (k) Parsons, A. T.; Johnson, J. S. J. Am. Chem. Soc. 2010, 132, 9688. (m) Smith, A. G.; Slade, M. C.; Johnson, J. S. Org. Lett. 2011, 13, 1996.

(4) For examples of nucleophilic allylation of aldehydes and acetals at vinylcyclopropane donor sites via in situ borylation, see: (a) Sumida, Y.; Yorimitsu, H.; Oshima, K. *Org. Lett.* **2008**, *10*, 4677. (b) Selander, N.; Szabo, K. J. *Chem. Commun.* **2008**, 3420.

(5) (a) Shimizu, I.; Ohashi, Y.; Tsuji, J. *Tetrahedron Lett.* 1985, 26, 3825. (b) Yamamoto, K.; Ishida, T.; Tsuji, J. *Chem. Lett.* 1987, 1157.
(c) Bowman, R. K.; Johnson, J. S. *Org. Lett.* 2006, 8, 573. (d) Parsons, A. T.; Campbell, M. J.; Johnson, J. S. *Org. Lett.* 2008, 10, 2541. (e) Trost, B. M.; Morris, P. J. *Angew. Chem., Int. Ed.* 2011, 50, 6167. (f) Goldberg, A. F. G.; Stoltz, B. M. *Org. Lett.* 2011, 13, 4474–4476.

(6) For a review, see: Bower, J. F.; Krische, M. J. Top. Organomet. Chem. 2011, 43, 107.

(7) For selected examples of enantioselective carbonyl allylation by iridium-catalyzed C–C bond-forming transfer hydrogenation, see: (a) Kim, I. S.; Ngai, M.-Y.; Krische, M. J. J. Am. Chem. Soc. 2008, 130, 6340. (b) Kim, I. S.; Ngai, M.-Y.; Krische, M. J. J. Am. Chem. Soc. 2008, 130, 14891. (c) Kim, I. S.; Han, S. B.; Krische, M. J. J. Am. Chem. Soc. 2009, 131, 2514. (d) Gao, X.; Townsend, I. A.; Krische, M. J. J. Org. Chem. 2011, 76, 2350. (e) Han, S. B.; Kim, I. S.; Han, H.; Krische, M. J.

Journal of the American Chemical Society

J. Am. Chem. Soc. 2009, 131, 6916. (f) Lu, Y.; Kim, I. S.; Hassan, A.; Del Valle, D. J.; Krische, M. J. Angew. Chem., Int. Ed. 2009, 48, 5018.

(8) (a) Kohama, T.; Enokita, R.; Okazaki, T.; Miyaoka, H.; Torikata, A.; Inukai, M.; Kaneko, I.; Kagasaki, T.; Sakaida, Y.; Satoh, A.; Shirashi, A. J. Antibiot. 1993, 46, 1503. (b) Kohama, T.; Nakamura, T.; Kinoshita, T.; Kaneko, I.; Shiraishi, A. J. Antibiot. 1993, 46, 1512. (c) Matsuhashi, H.; Shimada, K. Tetrahedron 2002, 58, 5619.

(9) (a) Fushimi, S.; Nishikawa, S.; Shimazo, A.; Seto, H. J. Antibiot.
1989, 42, 1019. (b) Fushimi, S.; Furihata, K.; Seto, H. J. Antibiot.
1989, 42, 1026. (c) Ozasa, T.; Suzuki, K.; Sasamata, M.; Tanaka, K.; Koburi, M.; Kadota, S.; Nagai, K.; Saito, T.; Watanabe, S.; Iwanami, M. J. Antibiot.
1989, 42, 1331. (d) Ozasa, T.; Tanaka, K.; Sasamata, M.; Kaniwa, H.; Shimizu, M.; Matsumoto, H.; Iwanami, M. J. Antibiot.
1989, 42, 1339. (e) Shibata, T.; Kurihara, S.; Yoda, K.; Haruyama, H. Tetrahedron
1995, 51, 11999. (f) Sekiyama, Y.; Palaniappan, N.; Reynolds, K. A.; Osada, H. Tetrahedron
2003, 59, 7465. (g) Choudhuri, S. D.; Ayers, S.; Soine, W. H.; Reynolds, K. A. J. Antibiot.
2005, 58, 573. (h) Mizuhara, N.; Usuki, Y.; Ogita, M.; Fujita, K.; Kuroda, M.; Doe, M.; Lio, H.; Tanaka, T. J. Antibiot.

■ NOTE ADDED AFTER ASAP PUBLICATION

The version published ASAP October 31, 2011, did not contain the final corrections in the text and the first graphic. The corrected version was reposted November 16, 2011.